







IVECO S-WAY DRIVE THE NEW WAY

IVECO S-WAY provides a complete transport solution designed to enhance the **driver's life** on board and enable the owners to operate efficiently, profitably and sustainably.

The IVECO S-WAY raises the driver's **working** and **living** experience to a new level with the cab designed around their needs providing a **spacious** and well laid out environment rich in comfort features and advanced functionalities.

It is set to become a favourite of drivers, and their home away from home.

At a time when logistics operators and vehicle owners face increasingly fierce competition, IVECO S-WAY delivers outstanding **fuel efficiency** and **sustainability** together with low Total Cost of Ownership with its advanced technologies and innovative services.

IVECO S-WAY is a **100% connected** truck that users in a new era of proactive and **predictive** support. Its advanced connectivity keeps the drivers always in contact with their fleet manager, their dealer and IVECO's expert specialists, so that they are never alone on the road. It also unlocks a whole range of innovative services tailored to the customer's needs and developed to keep the vehicle on the road, operating at its best and maximising the fleet's efficiency.

With IVECO S-WAY, drivers and owners will DRIVE THE NEW WAY.

DRIVE IN STYLE	06	THE NATURAL WAY	28
LIVE IN COMFORT	80	MAXIMUM TANK FLEXIBILITY	30
DISTINCTIVE AND FUNCTIONAL	10	EFFICIENTLY POWERFUL	32
PREMIUM DRIVING COMFORT	14	A NEW WORLD OF CONNECTIVITY	36
EVERYTHING IN ITS PLACE	16	PREMIUM TAILORED SERVICES	38
REST, RELAX AND SLEEP WELL	18	ELEMENTS	39
LIT TO PERFECTION	20	IVECO ACCESSORIES	40
THE RIGHT CAB FOR EVERY MISSION	22	IVECO SERVICES	41
RIGID VERSATILITY	24	CHOOSE YOUR PREFERRED IVECO S-WAY MODEL	42






DRIVE IN STYLE...

Every single detail has been carefully studied to maximise the vehicle's aerodynamic performance: all the spaces and gaps have been closed to optimise the air flow and provide a significant boost to fuel efficiency.









DISTINCTIVE AND FUNCTIONAL

THE ALL-NEW BUMPER

The redesigned bumper offers a choice of plastic and hybrid solutions to match the requirements of your specific mission. The multi-piece bumper will protect you and your vehicle – and save on repair costs as you only need to replace the damaged section.

You can personalize the bumper and side skirts with a choice of colour and material combinations. Rubber extensions on the side skirts contribute to the excellent aerodynamics and efficiency of the design.

PLASTIC BUMPER





HYBRID BUMPER






SIDE SKIRTS








FULL LED HEADLIGHTS

The new-design full LED headlights will ensure you have all the visibility you need. The twilight sensor on the windscreen automatically turns on the low beam in low-light conditions. Cornering and bending functions improve the driver's visibility when turning.





PREMIUM DRIVING COMFORT

The entire driver area has been created to provide more space and excellent visibility. Every single detail has been carefully studied to meet the driver's expectations on the road.





Customize your seats with leather or fabric upholstery and enjoy the luxurious comfort of the cushions.





Choose the soft touch or leather steering wheel, both available in the classic shape or with the distinctive flat base.







The outer compartments offer a massive storage capacity of up to 380 litres.





Folding table integrated in the dashboard on the co-driver's side.



Wide selection of refrigerators with capacities up to 100 litres and available with freezer. $\,$



The lower console can contain a thick A4 folder.



The new open glove compartment includes a 1.5-litre bottle holder.

REST, RELAX AND SLEEP WELL



The symmetrical layout of the night area has been designed so you can enjoy a good night's rest in great comfort. The one-piece lower bunk offers a choice of soft or hard mattress.



You can sleep safe with the central locking system integrated with the night-time safety lock.



The rotary switch controls the light selection and dimming.



Choose from the Smart or Comfort upper bunk, which can be used as a luggage compartment or a passenger bed.



Two USB ports are located on the upper pockets of each wall.



You can control all the functions you need, such as lighting, heating, radio or doors, from the bed module and on the MYIVECO Easy Way App.

LIT TO PERFECTION

The IVECO S-WAY is 100% full LED - inside and out, including the clearance lights. The new LED lights provide the perfect illumination inside the cab and on the road for safe night-time driving.

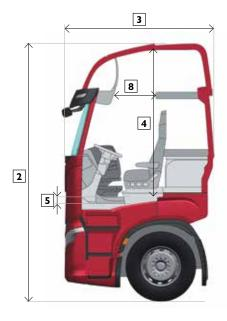




THE RIGHT CAB FOR EVERY MISSION

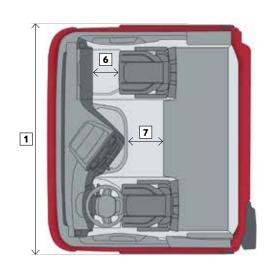


The IVECO S-WAY cab line up offers a choice of cabs to match your mission: the **AS** sleeper cab, the **AT** sleeper cab with low or medium roof, and the **AD** short cab with low roof.



LEGEND

- 1 WIDTH
- 2 OVERALL HEIGHT
- 3 LENGTH
- 4 FLOORTO ROOF CAB CENTRE
- 5 TUNNEL HEIGHT
- 6 PASSENGER USABLE SPACE
- 7 LOWER USABLE SPACE
- 8 UPPER USABLE SPACE





		1	2	3	4	5	6	7	8		
AS	Roof	Width (mm)	Overall Height (mm)	Length (mm)	Floor to Roof Cab Centre (mm)	Tunnel Height (mm)	Passenger Usable Space (mm)	Lower Usable Space (mm)	Upper Usable Space (mm)	Bunk (2)	Boarding Steps
	High	2500	3800 (1)	2250	2150	95	430	500	785	I (2)	3
	Low	2500	3300 (1)	2250	1700	95	430	500	-	I	3
AT											
	Medium	2300	3550 ⁽¹⁾	2150	1850	340	370	470	480	I (2)	3
	Low	2300	2900 (1)	2150	1250	340	370	470	-	I	3
AD											
	Low	2300	2550 ⁽¹⁾	1700	1250	340	370	-	-	0	3

Dimensions can vary according to the model.

NOTE

AS Cab

Lower bunk length 2100 mm, width 800 mm (700 mm rear seats), upper bunk length 2040 mm, width 600 mm (700 mm with Comfort Bunk).

AT Cab

Lower bunk length 1950 mm, width 540 mm, upper bunk length 1850 mm, width 680 mm.

 $^{^{(}I)} Approximate \ measures; may \ change \ based \ on \ suspensions, assembly \ variables \ and \ approximations.$


⁽²⁾ Upper bed as option.

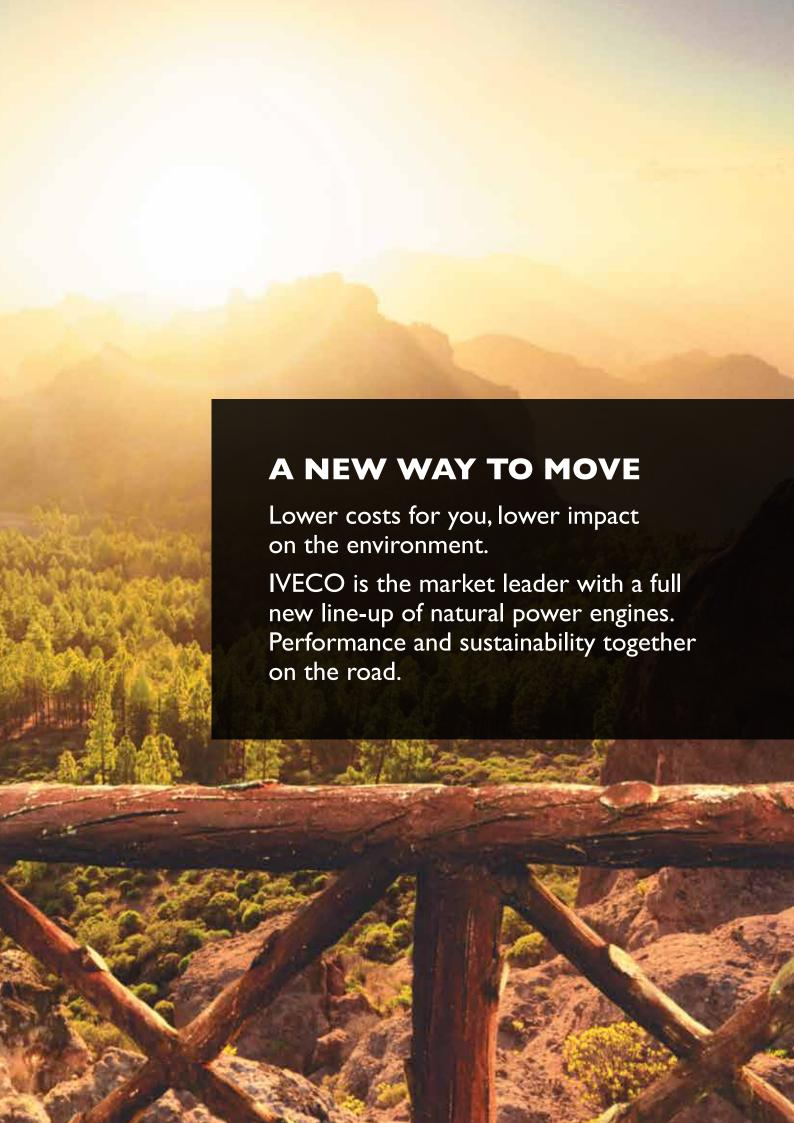
RIGID VERSATILITY

The IVECO S-WAY offers a full range of rigids, in diesel and Natural Power versions, suitable for all missions – from municipal applications and deliveries to swap body. The robust and durable chassis makes it a favourite of bodybuilders for the ease and wide variety of possible builds.









THE NATURAL WAY

The new IVECO S-WAY cab, teamed up with the most mature natural gas technology on the market, is the undisputed sustainable leader for long-haul transport.

ECONOMIC SUSTAINABILITY

The natural way gives you the competitive advantage with a truly 'green' and profitable solution for long-distance transport with best-in-class Total Cost of Ownership.





EFFICIENT ENVIRONMENTAL SUSTAINABILITY

IVECO S-WAY NP maximises the advantages of the most environmentally-friendly fuel to improve air quality, mitigate climate change and contribute to a quieter environment with just 71dB(A) Piek Quiet Truck when running in Silent Mode — ideal for night-time deliveries.

NATURALLY LONG-DISTANCE

IVECO S-WAY NP is the first gas-fuelled truck in the market specifically designed for international long-haul transport with exceptional autonomy of up to 1600 km.



for NO₂



for particulate matter



for CO₂ with biomethane



RIGID, THE NATURAL WAY

IVECO S-WAY NP 2- and 3-axle rigid has been designed to provide a sustainable transport solution for urban and regional distribution. Its green and quiet operation opens access to city centres, densely populated areas and highly regulated low-emissions zones.

EXPERT SUPPORT FROM THE TECHNOLOGY LEADER

IVECO has pioneered natural gas technology for more than 20 years, developing a widespread network of IVECO service points specialised in LNG and CNG technology, which provide support across Europe.

MAXIMUM TANK FLEXIBILITY

A COMBINATION FOR EVERY MISSION

You can choose from a wide offering of tanks of varying types, shapes and sizes which can be combined to meet the requirements of your mission.



LNG tank on the right side, available in combination with, on the left side:

- LNG
- CNG
- Free



CNG tanks on the right side, available in combination with, on the left side:

- LNG
- CNG
- Free



CNG tanks behind the cab, available in combination with:


- Left side CNG; right side CNG
- Left side CNG; right side free
- Left side free; right side CNG



LNG tank on the left side, available in combination with LNG tank on the right side.



CNG tanks on the left side, available in combination with CNG or LNG tanks on the right side.



CNG tanks on the chassis, available in combination with:

- Right side CNG; left side free
- Right side free, left side CNG



BEST-IN-CLASS FUEL AUTONOMY

LNG tanks for standard tractors come in 4 sizes to free up the space you need on the chassis for your mission.



LNG - up to 1600 km



LNG - up to 1400 km



LNG - up to 1150 km



LNG - up to 800 km

EFFICIENTLY POWERFUL

HIGH-EFFICIENCY ENGINES

The IVECO S-WAY offers a wide choice of Euro VI/d diesel and natural gas engines to suit all applications.

The diesel engines, with 3 displacements and power ratings ranging from 330 to 570, deliver class-leading power. They are also available in natural gas versions that offer clean running and quiet operation.

DIESEL ENGINE LINE-UP

ENGINE	DISPLACEMENT (Litres)	POWER hp @ rpm	TORQUE Nm @ rpm	AFTER TREATMENT SYSTEM	EMISSION STANDARD
		330 @ 1655 – 2200	1400 @ 1100 – 1655		
CURSOR 9	8.7	360 @ 1530 – 2200	1650 @ 1200 - 1530	HI-SCR	Euro VI/d
		400 @ 1655 – 2200	1700 @ 1200 – 1655		
		420 @ 1475 – 1900	2000 @ 870 - 1475		Euro VI/d
CURSOR II	11.1	460 @ 1500 – 1900	2150 @ 925 – 1500	HI-SCR	
		480 @ 1465 – 1900	2300 @ 970 - 1465		
CURSOR 13	100	510 @ 1560 – 1900	2300 @ 900 – 1560		Euro VI/d
	12.9	570 @ 1605 – 1900	2500 @ 1000 - 1605	HI-SCR	







Cursor 9 Cursor 11 Cursor 13

NATURAL POWER ENGINE LINE-UP

ENGINE	DISPLACEMENT (Litres)	POWER hp @ rpm	TORQUE Nm @ rpm	AFTER TREATMENT SYSTEM	EMISSION STANDARD
CLIDCOD A ND	0.7	340/250 @ 2000	1500 @ 1100 - 1600	2 6 1 1 1	F 1///
CURSOR 9 NP	8.7	400/294 @ 2000	1700 @ 1200 - 1575	3-way Catalyst	Euro VI/d
CURSOR 13 NP	12.9	460/338 @ 1900	2000 @ 1100 - 1600	3-way Catalyst	Euro VI/d



Cursor 9 NP



Cursor 13 NP

FUEL-SAVING DEVICES

- The Anti-idling feature avoids long periods of idling, automatically shutting off the engine.
- Smart EGR increases combustion efficiency by optimising injection timing, and reducing consumption
- Smart Engine Auxiliaries prevent energy waste when their operation is not necessary:
 - Air Clutch Compressor
 - Smart Alternator
 - Variable Steering Pump



IVECO HI-CRUISE

The IVECO HI-CRUISE GPS predictive driving system integrates driving assistance functions such as eco-roll, predictive gear shifting and predictive cruise control using state-of-the-art GPS mapping technology.

HIGH-EFFICIENCY TRANSMISSION

The I2-speed HI-TRONIX automated transmission with electronic clutch offers the most advanced technology in its category, best-in-class torque-to-weight ratio and long transmission oil change intervals.





A NEW WORLD OF CONNECTIVITY MYIVECO WAY SOLUTION

Connectivity on the new IVECO S-WAY has been designed to help the driver operate effortlessly and efficiently, and to support the fleet manager by optimising the vehicle's uptime, fuel efficiency and Total Cost of Ownership.



OPERATE THE EASY WAY WITH CONNECTIVITY ON BOARD

You can take your digital life on board with Apple Car Play, which enables you to mirror your mobile device on the new infotainment system and use all its functionalities in full safety while driving.



Cabin Control



Driving Assist



IVECO Assistance Non-Stop



Remote Assistance Service

MYIVECO EASY WAY - THE IVECO S-WAY DRIVER'S APP

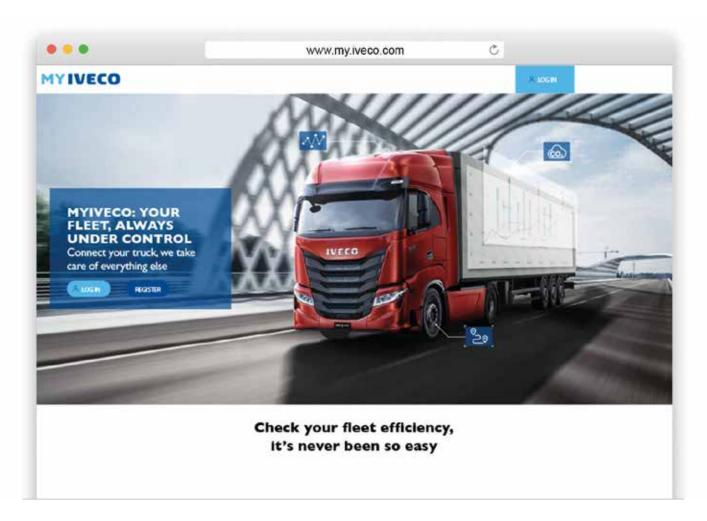
The new app, designed to make your life as an IVECO S-WAY driver easy, enables you to control on your mobile device all the cabin and vehicle management functionalities. You can also use it to activate the IVECO Assistance Non-Stop service, access remote diagnostics data and view the vehicle's Driving Style Evaluation tool. Easy.

OPTIMISE YOUR FLEET WITH THE SMART CONNECTIVITY PACK

The new standard Connectivity Box puts your vehicle in direct communication with the IVECO team of experts who receive data in real time and monitor it round the clock to provide proactive support with the new MYIVECO WAY Solutions.

SMART REPORT

The on-board IVECO DRIVING STYLE EVALUATION (DSE) generates weekly reports on the vehicle's and driver's performance with tips on how you can improve the driving style for fuel and vehicle optimisation.



MYIVECO - YOUR PORTAL AND APP

The MYIVECO portal and app enable you to monitor your vehicle's fuel consumption and your driver's driving style in real time, so you can identify ways to optimise your fleet's performance. You can also plan and book service appointments efficiently to maximise uptime.

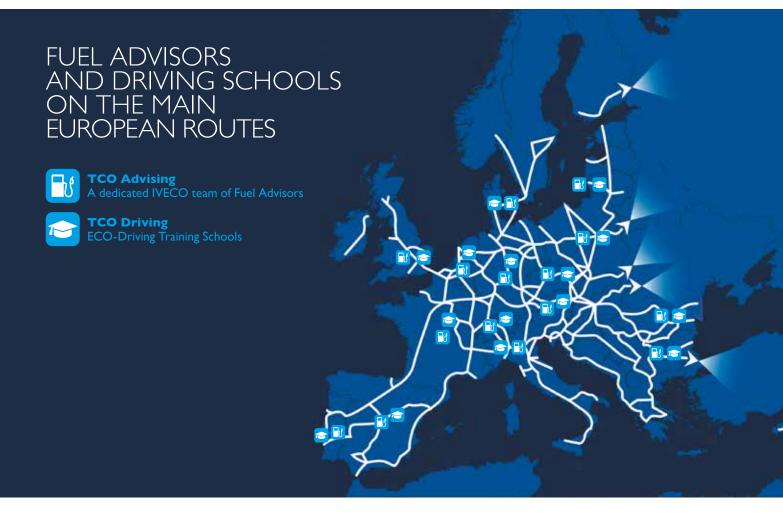
MORE TIME ON THE ROAD

The IVECO S-WAY'S connectivity will help maximise your vehicle's uptime and productivity through a proactive approach with the Remote Assistance Service tool for remote diagnostics, teleservices and over-the-air software updates. It also provides a proactive service based on fault code alerts that trigger Control Room action and status of health monitoring of main components that will alert you when you need to plan a service intervention, avoiding unplanned stoppages.



PREMIUM TAILORED SERVICES

IVECO S-WAY connectivity also unlocks a new modular service offering to help you optimise your fleet's performance and efficiency.



PROFESSIONAL FUEL ADVISING SERVICE

This new advanced service provides detailed analysis of your vehicle's fuel consumption and suggestions from IVECO's experts on how you can improve its fuel economy based on comparisons with mission-based ideal consumption estimates. It also provides monitoring with alerts on events that may affect the vehicle's fuel efficiency, such as tyre pressure or fuel and air filter clogging, also maximising your use of the truck.

FLEXIBLE MAINTENANCE PLANNING

The real-time data provided by your vehicle through its connectivity enables you to plan maintenance and repair interventions efficiently to reduce unplanned stops and maximise the life of the monitored components based on the real usage of the vehicle.

IVECO TOP CARE

In addition to the proactive support provided by MYIVECO WAY Solutions, this premium service prioritises the action required and we will follow up progress to get your vehicle back on the road as quickly as possible.



PROFESSIONAL FLEET MANAGEMENT SOLUTIONS

This advanced logistics and despatching service, offered in partnership with Verizon and Astrata, enables you to track and trace your vehicle with a Geofencing function and provides a Remote Tacho Download Service (RTDS).

MYIVECO WEB API

The MYIVECO Web Application Programming Interface (API) seamlessly interacts with your fleet management system to provide all your vehicle's data directly in your own unique system.

ELEMENTS

PICK THE SERVICES THAT PERFECTLY MATCH YOUR BUSINESS

The IVECO S-WAY offers an extensive range of services that can be tailored to your precise requirements to keep your vehicle running in top form and your business operating with a healthy bottom line.

The IVECO S-WAY introduces an entirely new level of customisation through connectivity. The real-time vehicle data it provides enables us to offer you **bespoke maintenance plans** based on the real use of your IVECO S-WAY – a perfect match to your business.

Alternatively, our **Elements** range offers the extreme **flexibility** that enables you to choose the combination of Planned Maintenance and Extended Warranty services for your business, and further enrich your package with the Additional Coverage elements.





- Maintenance
- Lubrification
- Oil and fluid changes according to the maintenance and repair handbook

(9)

- DRIVE LINE
- Engine - Fuel injection
- Gearbox
- Propeller shaft and axle repairs



- Components not already covered by the drive line element e.g. Electrical System



- Clutch - Brake pads
- Brake discs
- Brake drums
- Brake linings for drum brakes





- MYIVECO Smart Report
- MYIVECO Web Portal (Including APP)
- MYIVECO Vehicle Monitoring
- MYIVECO Easy Way App

The major "elements" making up the offer (Maintenance, Drive Line, Extra Drive Line, Wear) can be combined in order to create the contract that perfectly suits your business. The table below summarises all the possible combinations:

PLANNED MAINTENANCE CONTRACTS

EXTENDED WARRANTY

	MAINTE- NANCE	DRIVE LINE	EXTRA DRIVE LINE	WEAR	SMART CONNECTIVITY PACK		DRIVE LINE	EXTRA DRIVE LINE
	(2)	69		0			63	
3XL·LIFE	•	•	•	•	•	XTRA XTENDED	•	•
2XL·LIFE	•	•	•		•	LIFE		
XL·LIFE	•	•		•		XTENDED	•	
L·LIFE	•	•						
M·LIFE	•			•				
S·LIFE	•							

IVECO ACCESSORIES



The truck is much more than a vehicle: it is where thousands of people live and work every day. That's why IVECO Accessories created a range of tailor-made product to satisfy the driver's needs, improve their performance, enhance the vehicle's style and comfort, and introduce new technologies on board.



EXPRESS YOUR PERSONALITY

New IVECO S-WAY can be made even more exclusive with the new styling kit, mirror covers and chromed details – like the new lightbar and the chromed styling kit of the vehicle.



TECHNOLOGY ON BOARD

Bring the most updated technologies on board and enjoy your comfort. The new subwoofer system enhances sound quality and the new 22" TV allows you to relax at the end of a day behind the wheel. Install the new tailor-made cradle for smartphone and tablet on the dashboard: your device will be within easy reach and you will always be connected.

TECHNOLOGY TO FEEL AT HOME

Feel at home wherever you are with IVECO. The new USB LED reading light with flexible arm will direct extra light where you need it. You can comfortably cook in the cab during a stop using the microwave oven, cleverly positioned on the passenger upper shelf.

The IVECO Accessories range is displayed in full in the accessories catalogue – and online at http://application.cnh-parts-service.eu/iveco.php



All customisation opportunities at hand with the "IVECO Accessories" free app.

The free app can be downloaded from App Store to get exclusive access to extra images and information.



IVECO SERVICES

IVECO CAPITAL

IVECO CAPITAL is the captive financial services Brand of IVECO, and offers a full range of financing, leasing, rental and ancillary services for commercial vehicles. Extended warranty, maintenance and repair services, and various types of insurance, can be included in the pack*.

All financial packs can be tailored to the Customer's needs, and apply to new, used vehicles and conversions.

For more information, please contact your IVECO Dealer.

*Subject to credit approval. Offerings and products may vary by country depending on the local fiscal and accounting regulations.



0080048326000 Assistance Non-Stop

IVECO Non Stop

IVECO Assistance Non-Stop is just a phone call away 24 hours a day, 7 days a week to keep your IVECO S-WAY and your business running.

IVECO Non-Stop is the original IVECO smartphone application that you can use to communicate with IVECO if your vehicle breaks down. Just insert your vehicle information (VIN and registration plate) and with a simple push of a button you can send a request for assistance to the IVECO Customer Center. We will take care of your request immediately, activate the nearest workshop and follow up on the vehicle's repair. Through the app you can receive updates on the progress of your vehicle's assistance.



IVECO |

Genuine Parts
HIGH PERFORMANCE

IVECO Genuine Parts represent the best guarantee of safeguarding the value of New IVECO S-WAY over time, protecting from unplanned downtime, ensuring safety for people and goods. IVECO also offers the widest range of new and remanufactured components, servicing kits and telematics solutions, suitable for every stage of the New IVECO S-WAY's lifecycle. IVECO operates a network of 7 parts depots across Europe, covering over 335,000 sqm, managing 400,000 part numbers and guaranteeing 24/7 parts delivery.





IVECO is a brand of CNH Industrial N.V., a global leader in the capital goods sector that, through its various businesses, designs, produces and sells agricultural and construction equipment, trucks, commercial vehicles, buses and specialty vehicles, in addition to a broad portfolio of powertrain applications. It also distributes high performance genuine parts for all CNH Industrial Commercial Brands.

CHOOSE YOUR PREFERRED IVECO S-WAY MODEL

				ARTIC				
		4)	c2	6x	2C	6x2P (Twin)		
IVECO S-WAY								
CAB ROOF	AS	-		-				
	AT		-		-	-		
	AD		-	-	-	-		
	Cursor 9	Automated / Manual	-	_	-	-		
ENGINE / GEARBOX	Cursor II	Automated / Manual	Automated	Automated	Automated	Automated		
	Cursor 13	-	Automated	_	Automated	Automated		
REAR AXLE SR SUSPENSION SR		Pneumatic / F	Full Pneumatic	Pneumatic / F	Full Pneumatic	Pneumatic		
WHEELBASES (mm)		3650 - 3800		3800 - 4000		3200 - 3800		

		RIGID								
		43	c2	6x	2P	6x2C				
IVECO S-WAY										
CAB ROOF	AS	-		-		-				
	AT		_		-					
	AD		=		-					
	Cursor 9	Automated / Manual / Automatic	_	Automated / Manual / Automatic	-	Automated / Manual / Automatic				
ENGINE / GEARBOX	Cursor II	Automated / Manual	Automated	Automated / Manual	Automated	-				
	Cursor 13	-	Automated	-	Automated	-				
REAR AXLE SUSPENSION SR		Mechanical Pneumatic / Full Pneumatic		Pneumatic / Full Pneumatic		Pneumatic / Full Pneumatic				
WHEELBASES (mm)		3800 ÷ 6700		3120 ÷ 6700		4200 - 4500				

		ARTIC						
		4x2	6x2C					
IVECO S-W	VAY NP							
	AS							
CAB ROOF	AT	-	-					
	AD	-	-					
ENGINE /	Cursor 9 NP	-	-					
GEARBOX	Cursor 13 NP	Automated	Automated					
	CNG	Up to 650 km	-					
FUEL SYSTEM	CLNG	Up to 1,080 km	-					
	LNG	Up to 1,600 km for T/P Up to 1,150 km for LT	Up to 750 km					
REAR AXLE SUSPENSION SR		Pneumatic / Full Pneumatic	Pneumatic / Full Pneumatic					
WHEELBASES (mm)		3800	4000					

				RIGID		
		4x	(2	6)	6x2C	
IVECO S-WAY NP						
	AS	-		-		-
CAB ROOF	AT		-		-	-
	AD		_		-	
ENGINE /	Cursor 9	Automated / Automatic	-	Automated / Automatic	_	Automatic
GEARBOX	Cursor 13	_	Automated	_	Automated	_
	CNG		150 ÷ 400 km			
FUEL SYSTEM	CLNG		-			
	LNG		Up to I	600 km	-	
REAR AXLE SUSPENSION	SR	Pneumatic / F	ull Pneumatic	Pneumatic /	Full Pneumatic	Pneumatic / Full Pneumatic
WHEELBASES (mm)		3800 ÷ 6300	/FP CM: 5700	/P: 3120 ÷ 6050 /FP D: 3800 ÷ 6050	/P- /FP:3120 ÷ 6050 /FP CM: 4800 ÷ 6050	5000





